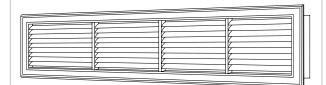


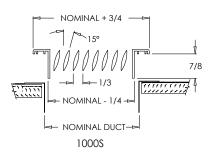


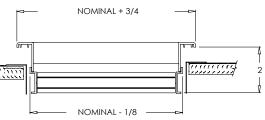
Commercial Submittal

Sill Supply Diffuser MODEL: 1000S

CSW Industrials Companies — MOD







NOMINAL + 3/4

1000S-O

1000S-O

Standard Features:

- Extruded aluminum surface mount frame with signature line marks
- Narrow 5/8" frame for clean appearance
- 15° fixed blades parallel to longest dimension with 1/3" pencil proof spacing grille
- Satin Anodized

Options:

Recessed screwdriver operated Opposed Blade Damper (1000S-0) MRI Compatible

Blades run parallel to shortest dimension

Countersunk mounting holes with color matching screws

Finishes:

STANDARD COLORS

Soft White

Driftwood TanSatin Anodized

DESIGNER COLORS

Black
Bronze

Aluminum Paint
Coffee Tan
Warm White

Storm Gray Warm White
Cement Gray Glossy White

Additional Information:

Project / Location:
Engineer:
Architect:
Contractor:

Submittal Notes