

Commercial Submittal

Heavy Duty Gym Grille with 0° Deflection

Standard Features:

- Fixed bars with 0° deflection
- Construction includes welded core and extra bar supports for gymnasium applications
- Bars run parallel to longest dimension
- · Mounting holes with color matching Philips Pozidriv screws
- Available in even sizes only
- Rust resistant pre-coat with durable powder finish
- Soft White or Driftwood Tan

Options:

Heavy Duty with additional welds at frame corners and bar ends (1500-R) Recessed screwdriver-operated opposed blade damper (1500-0)

Additional welds and opposed blade damper (1500R-0)

Bars parallel to shortest dimension

T-20 Tamper Proof Screws

Finishes:

STANDARD COLORS

Soft White

Driftwood Tan

■ Black ■ Bronze ■ Storm Gray

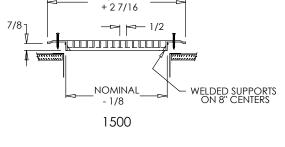
DESIGNER COLORS

Cement Gray

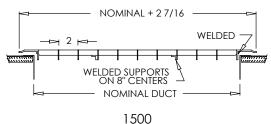
Aluminum Paint

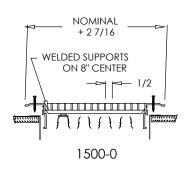
Coffee Tan
Warm White

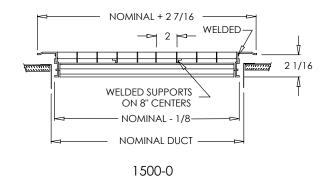
☐ Glossy White



NOMINAL







Additional Information:

Submittal Notes

Project / Location:
Engineer:
Architect:
Contractor: