

Damper Louver Submittal

Storm Resistant Stationary Outside Air Louver

MODEL: 4525 Series



- Extruded aluminum construction
- · Standard flange frame
- 4" depth
- Louvers set at 45° on 4" centers
- Storm bend on louvers to prevent water from entering
- Water channel in side frame for drainage
- Water slots in bottom frame for drainage
- Bird screen (1/2" x 1/2")
- Blades run parallel to first dimension given
- Minimum size 6"x6"
- Maximum one piece size 96"x60"
- Driftwood Tan

Options:

Flush mount channel frame (4525-CF)

Offset flange frame, must specify flange placement (4525-OF)

Insect Screen (1/16" x 1/16") (4525-IS)

Removable bird screen (4525-RS)

Fractional, exact I.D. and O.D. dimensions

Finishes:

STANDARD COLORS

Soft White

Driftwood Tan
Mill Finish

DESIGNER COLORS

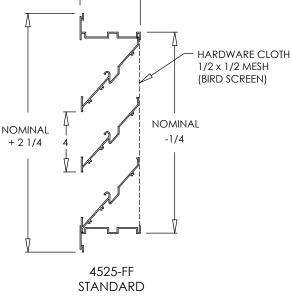
Black

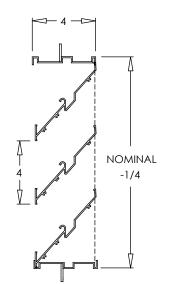
■ Bronze ■ Storm Gray

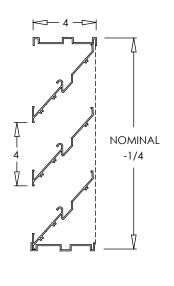
Cement Gray

Aluminum Paint
Coffee Tan

■ Warm White■ Glossy White







4525-CF

Additional Information:

Submittal Notes

Project / Location:
Engineer:
Architect:
Contractor:

4525-OF