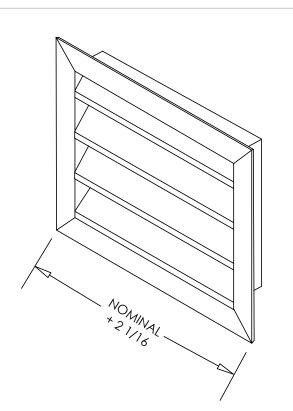


Damper Louver Submittal

Stationary 2" Outside Air Louver

MODEL: 4550 Series



Standard Features:

- Extruded aluminum construction
- Standard flange frame
- 2" depth
- Louvers set at 45° on 2" centers
- Storm bend on louvers to minimize water from entering behind louver
- Bird screen (1/2" x 1/2")
- Blades run parallel to first dimension given
- Minimum size 6"x6"
- Maximum one piece size 96"x60"
- Driftwood Tan

Options:

Flush mount channel frame (4550-CF)

Offset flange frame, must specify flange placement (4550-OF)

Insect Screen (1/16" x 1/16") (4550-IS)

Removable bird screen (4550-RS)

Galvanneal steel construction

Marine 12 gauge galvanneal construction with fully welded steel frame and

Fractional, exact I.D. and O.D. dimensions

Finishes:

STANDARD COLORS

Soft White Driftwood Tan

Mill Finish

DESIGNER COLORS

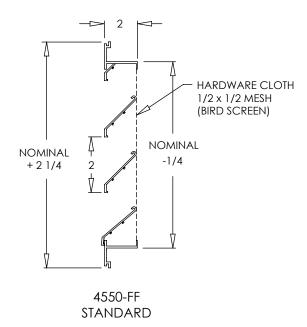
Black

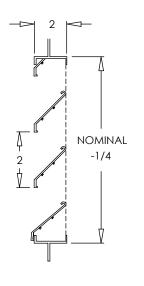
Bronze

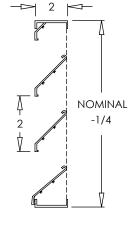
Storm Gray

Aluminum Paint Coffee Tan

Warm White Cement Gray ☐ Glossy White







4550-OF

4550-CF

Additional Information:

Project / Location: Engineer: Architect: Contractor:

Submittal Notes

Shoemaker	Manufacturing	618 Fast	1st Street	Cle Flum	\/\/ <i>L</i>