


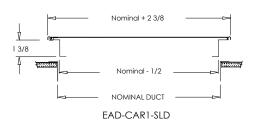
Residential Submittal

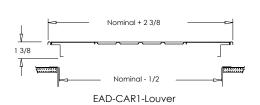
Equipment Access Door

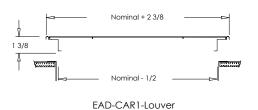
MODEL: EAD-CAR Series



Nominal + 2 3/8 1 3/8 Nominal - 1/2 NOMINAL DUCT EAD-CAR1-Louver







Standard Features:

- Access door designed for non-cased Carrier fan coil units
- Three individually hinged access doors set in an outer mounting frame
- · Hinges parallel to longest side of outer frame
- 1/2" spaced louvers stamped into middle access door
- Rust resistant pre-coat with durable powder finish
- Holds up to a 1" filter (not included) with filter retntion tabs
- Soft White

Options:

Solid access panel (EAD-CAR1-SLD)

Finishes:

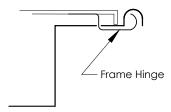
STANDARD COLORS

Soft White

Equipment Model	Louvered Item	Solid Door Item
FMU4Z1800AL	EAD-CAR1-44x29-Louver	EAD-CAR1-44x29-SLD
FMU4Z2400AL	EAD-CAR1-44x29-Louver	EAD-CAR1-44x29-SLD
FMU4X1800AL	EAD-CAR1-44x29-Louver	EAD-CAR1-44x29-SLD
FMU4X2400AL	EAD-CAR1-44x29-Louver	EAD-CAR1-44x29-SLD
FMU4Z3000AL	EAD-CAR1-56x29-Louver	EAD-CAR1-56x29-SLD
FMU4Z3600AL	EAD-CAR1-56x29-Louver	EAD-CAR1-56x29-SLD
FMU4X3000AL	EAD-CAR1-56x29-Louver	EAD-CAR1-56x29-SLD
FMU4X3600AL	EAD-CAR1-56x29-Louver	EAD-CAR1-56x29-SLD

Item	Filter Size
EAD-CAR1-44x29-Louver	20x20x1
EAD-CAR1-56x29-Louver	20x20x1

EAD-CAR1 Frame Detail



Additional Information:

Submittal Notes


Project / Location:
Engineer:
Architect:
Contractor:



Residential Submittal

Equipment Access Door

MODEL: EAD-CAR Series



Solid 3 Door

Additional	Informations		
Additional	Information:		

Project / Location:	
Engineer:	
Architect:	
Contractor:	

Submittal Notes