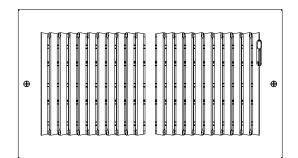




Residential Submittal

Stamped Baseboard Register

MODEL: 855 OBD Series



CSW Industrials Companies

Standard Features:

- Steel construction
- Fan shaped 1/2" spaced louvers
- · Opposed blade damper
- Margin edges are 7/8" projection for baseboard installation
- Mounting holes with color matching 2" baseboard Philips screws
- All component parts, rivets, linkage, and handle enclosed in valve to assure trouble-free operation
- Rust resistant pre-coat with durable powder finish
- Soft white

Finishes:

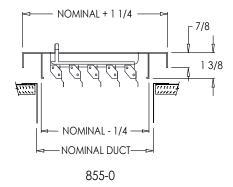
STANDARD COLORS

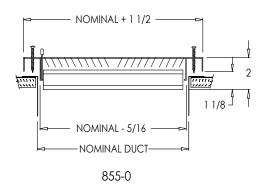
☐ Soft White
☐ Driftwood Tan

DESIGNER COLORS

Black
Bronze
Storm Gray
Cement Gray

Aluminum Paint
Coffee Tan
Warm White
Glossy White





Additional Information:

Submittal Notes

Project / Location:
Engineer:
Architect:
Contractor: