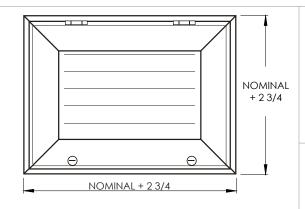


Commercial Submittal Stainless Steel Hinged Filter Grille (blades parallel to longest

dimension) MODEL: 935FG-SS



Standard Features:

- Type 304 stainless steel
- Fixed airfoil blades at 45° are parallel to longest dimension
- Blades are set on 3/4" centers
- · Hinged face with hinges on top
- Holds up to a 1" filter, not included
- · Satin polished finish

Options:

2" Filter capacity (935FG2-SS)

T-Bar application

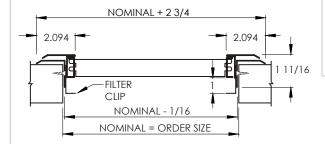
Type 316 stainless steel

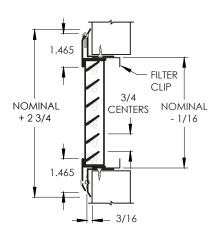
Alternative hinge and latch options - see Filter Grille Order Supplement form on website

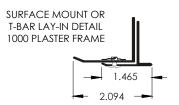
Opposed blade damper

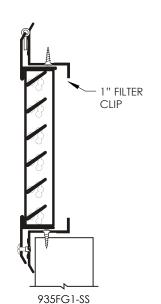
Square to round transition collar

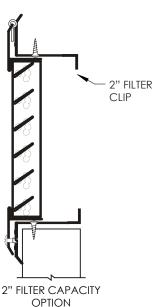
1/2" centers











Additional Information:

Submittal Notes

Project / Location:
Engineer:
Architect:
Contractor: