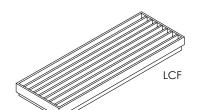
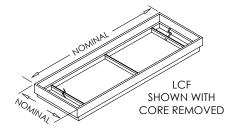
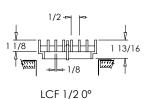
LCF Series

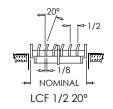
Linear Bar Removable Core with Flangeless Mounting Frame (Type 8)

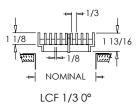
MODEL: LCF-T8











Standard Features:

- · Extruded aluminum frame
- Precision aluminum construction for clean styling and efficient air distribution
- · Core secured with stainless steel spring clips
- Available in lengths up to 144" in one piece (may vary for shipping and manufacturing considerations)
- Maximum available width is 14"
- 1/8" thick core blades run parallel to longest dimension
- 1/2" spacing with 0° or 20° deflection; actual spacing between bars is 3/8"
- 1/3" spacing with 0° deflection; actual spacing between bars is 3/16"
- Product manufactured to exact dimension given
- Satin Anodized

Options:

Recessed screwdriver-operated opposed blade damper – 1/2" spacing Lever-operated opposed blade damper – 1/3" spacing

Extruded aluminum adjustable curved blade air deflection grid

Heavy Duty with extra center margin supports

Butt joints for continuous lengths

Fractional dimensions

Mounting brackets - see drawing (duct plates provided by others)

Blade Spacing Options:

1/2" - 0° Deflection 1/3" - 0° Deflection

1/2" - 20° Deflection

Finishes:

STANDARD COLORS

Soft White
Driftwood Tan

Mill Finish

Mill Finish
Satin Anodized

DESIGNER COLORS

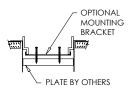
Black
Bronze

Storm Gray

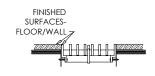
Coffee Tan
Warm White

Aluminum Paint

☐ Cement Gray ☐ Glossy White









Note:
Mounting hardware supplied by others. In high foot traffic applications recomended use of heavy gauge support brackets.

Additional Information:

Submittal Notes

Project / Location:
Engineer:
Architect:
Contractor: