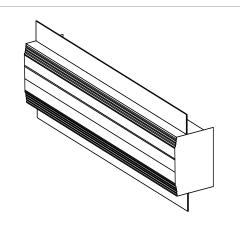




### **Linear Slot Diffuser Submittal**

Tape & Mud Frame – Diffuser Only (Type 3)

MODEL: LSD-T3-DO



**CSW Industrials Companies** 

#### Standard Features:

- · Extruded aluminum slot diffuser
- Tape & Mud flange for frameless and flush installation
- Designed for 1/2" or 5/8" drywall application
- Minimum length 6"
- · Unlimited continuous sections available with butt joints
- Soft White

#### **Manufacturing Requirements:**

Length

Supply - Black adjustable pattern controller allows full 180° adjustment and control of airflow (LSD-T3-S)

Return - less pattern controller (LSD-T3-R)

Number of slots: 2 8

Slot Width: 1/2" 3/4"



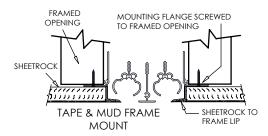
#### Finishes: For LSD with 1 Slot, only Soft White is an available finish.

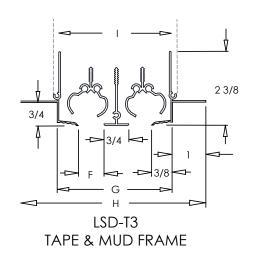
STANDARD COLORS

Soft White Driftwood Tan Black Bronze Storm Gray Cement Gray

DESIGNER COLORS

Aluminum Paint Coffee Tan Warm White ☐ Glossy White





			Dimens	ions (in	inches	5)			
# OF SLOTS	SLOT WIDTH (F)	OVERALL WIDTH (H)	WIDTH OF BACK (I)	OPENING WIDTH (G)	# OF SLOTS	SLOT WIDTH (F)	OVERALL WIDTH (H)	WIDTH OF BACK (I)	OPENING WIDTH (G)
	1/2	3 1/4	1 1/2	1 1/4		1/2	8 1/4	6 1/2	6 1/4
1	3/4	3 1/2	1 3/4	1 1/2	5	3/4	9 1/2	7 3/4	7 1/2
	1	3 3/4	2	1 3/4		1	10 3/4	9	8 3/4
	1/2	4 1/2	2 3/4	2 1/2		1/2	9 1/2	7 3/4	7 1/2
2	3/4	5	3 1/4	3	6	3/4	11	9 1/4	9
	1	5 1/2	3 3/4	3 1/2		1	12 1/2	10 3/4	10 1/2
	1/2	5 3/4	4	3 3/4		1/2	10 3/4	9	8 3/4
3	3/4	6 1/2	4 3/4	4 1/2	7	3/4	12 1/2	10 3/4	10 1/2
	1	7 1/4	5 1/2	5 1/4		1	14 1/4	12 1/2	12 1/4
	1/2	7	5 1/4	5		1/2	12	10 1/4	10
4	3/4	8	6 1/4	6	8	3/4	14	12 1/4	12
	1	9	7 1/4	7		1	16	14 1/4	14

Note ID lengths 3/16" undersized nominal

Installation Note: Plenum must be installed before diffuser install.

#### **Additional Information:**

Submittal Notes

	Gubilitiai 110100
Project / Location:	
Engineer:	
Architect:	
Contractor:	

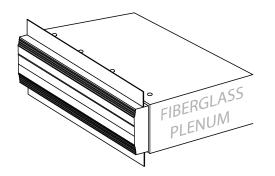




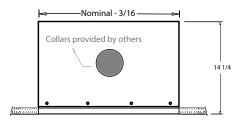
**Linear Slot Diffuser Submittal** 

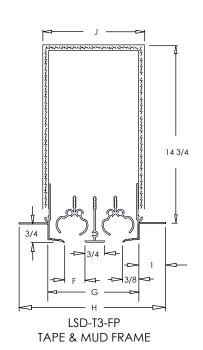
Tape & Mud Frame with Fiberglass Plenum (Type 3)

MODEL: LSD-T3-FP



**CSW Industrials Companies** 





#### Standard Features:

- · Extruded aluminum slot diffuser
- · Rigid fiberglass plenum, allows for multiple locations of field installed spin in collar (collar provided by others)
- · Fiberglass plenum ships installed on diffuser
- Tape & Mud flange for frameless and flush installation
- Designed for 1/2" or 5/8" drywall application
- Minimum length 12"
- · Unlimited continuous sections available with butt joints
- · Soft White

#### **Manufacturing Requirements:**

Length feet

Supply - Black adjustable pattern controller allows full 180° adjustment and control of airflow (LSD-T3-S)

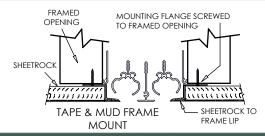
Return - less pattern controller (LSD-T3-R)

Number of slots:

Slot Width:

#### Finishes: For LSD with 1 Slot, only Soft White is an available finish.

Soft White Driftwood Tan Designer Color \_\_\_



			Dimens	sions (in	inches	<b>;</b> )			
# OF SLOTS	SLOT WIDTH (F)	OVERALL WIDTH (H)	PLENUM WIDTH ( <b>J</b> )	OPENING WIDTH (G)	# OF SLOTS	SLOT WIDTH (F)	OVERALL WIDTH (H)	PLENUM WIDTH (J)	OPENING WIDTH (G)
	1/2	3 1/4	2	1 1/4		1/2	8 1/4	7	6 1/4
1	3/4	3 1/2	2 1/4	1 1/2	5	3/4	9 1/2	8 1/4	7 1/2
	1	3 3/4	2 1/2	1 3/4		1	10 3/4	9 1/2	8 3/4
	1/2	4 1/2	3 1/4	2 1/2		1/2	9 1/2	8 1/4	7 1/2
2	3/4	5	3 3/4	3	6	3/4	11	9 3/4	9
	1	5 1/2	4 1/4	3 1/2		1	12 1/2	11 1/4	10 1/2
	1/2	5 3/4	4 1/2	3 3/4		1/2	10 3/4	9 1/2	9 3/4
3	3/4	6 1/2	5 1/4	4 1/2	7	3/4	12 1/2	11 1/4	10 1/2
	1	7 1/4	6	5 1/4		1	14 1/4	13	12 1/4
	1/2	7	5 3/4	5		1/2	12	10 3/4	10
4	3/4	8	6 3/4	6	8	3/4	14	12 3/4	12
	1	9	7 3/4	7		1	16	14 3/4	14

Note ID lengths 3/16" undersized nominal

Installation Note: The Type 3 Tape and Mud Flange is an effective and seamless mounting application for 1/2" or 5/8" drywall. Designed to create a frameless finished look. To install simply place diffuser in framed opening and screw through the flange to attach the product to the framed opening. Once secure, install sheetrock to cover flange and butt up to the frame's edges. Finish installing by taping and mudding the product and sheetrock to create the desired seamless finish.

#### Additional Information:

Submittal Notes

Project / Location:
Engineer:
Architect:
Contractor:





**IR** 

CSW Industrials Companies —

## **Linear Slot Diffuser Submittal**

Tape & Mud Frame Diffuser with Metal Plenum (Type 3)
MODEL: LSD-T3-SDP, LSD-T3-DP

#### **Standard Features:**

- Extruded aluminum slot diffuser
- Tape & Mud flange for frameless and flush installation
- Designed for 1/2" or 5/8" drywall application
- Minimum length 12"
- · Unlimited continuous sections available with butt joints
- Soft White

#### **Manufacturing Requirements:**

\_ength \_\_\_\_\_ feet inches

Supply – Black adjustable pattern controller allows full 180° adjustment and control of airflow (LSD-T3-S)

Return - less pattern controller (LSD-T3-R)

Number of slots: 1 2 3 4 5 6 7 8

Slot Width: 1/2" 3/4" 1"

# Finishes: For LSD with 1 Slot, only Soft White is an available finish.

Soft White

Designer Color \_\_\_\_\_

# Driftwood Tan

#### **METAL PLENUM Standard Features**

- 24 gauge galvannealed steel plenum
- Minimum length 1'and maximum single piece length is 6'
- · Metal plenum requires field assembly to connect to the diffuser

#### **Manufacturing Requirements:**

Short Distribution Plenum - SDP (standard, height set at 9")

Distribution Plenum – DP (height = inlet diameter + 4")

1/2" fiberglass internal insulation

No insulation

Oval inlet sizes: 5" 6" 7" 8" 10" 12" 14" 16"

Round inlet sizes (SDP): 5" 6"

Round inlet sizes (DP): 5" 6" 7" 8" 10" 12" 14" 16"

No inlet (DP with no inlet will have a standard height of 14")

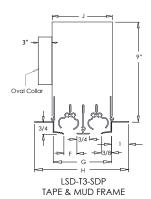
#### **Options:**

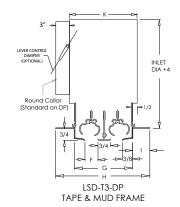
Twist controlled damper

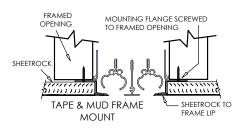
			Dim	ension	s (in ind	ches)					
# OF SLOTS	SLOT WIDTH (F)	OVERALL WIDTH (H)	SDP WIDTH (J)	DP WIDTH ( <b>K</b> )	OPENING WIDTH (G)	# OF SLOTS	SLOT WIDTH (F)	OVERALL WIDTH (H)	SDP WIDTH (J)	DP WIDTH ( <b>K</b> )	OPENING WIDTH (G)
	1/2	3 1/4	1 3/8	2 3/8	1 1/4		1/2	8 1/4	6 5/8	7 5/8	6 1/4
1	3/4	3 1/2	1 7/8	2 7/8	1 1/2	5	3/4	9 1/2	7 7/8	8 7/8	7 1/2
	1	3 3/4	2 1/8	3 1/8	1 3/4		1	10 3/4	9 1/8	10 1/8	8 3/4
	1/2	4 1/2	2 7/8	3 7/8	2 1/2		1/2	9 1/2	7 7/8	8 7/8	7 1/2
2	3/4	5	3 3/8	4 3/8	3	6	3/4	11	9 3/8	10 3/8	9
	1	5 1/2	3 7/8	4 7/8	3 1/2		1	12 1/2	10 7/8	11 7/8	10 1/2
	1/2	5 3/4	4 1/8	5 1/8	3 3/4		1/2	10 3/4	9 1/8	10 1/8	9 3/4
3	3/4	6 1/2	4 7/8	5 7/8	4 1/2	7	3/4	12 1/2	10 7/8	11 7/8	10 1/2
	1	7 1/4	5 5/8	6 5/8	5 1/4		1	14 1/4	12 5/8	13 5/8	12 1/4
	1/2	7	5 3/8	6 3/8	5		1/2	12	10 3/8	11 3/8	10
4	3/4	8	6 3/8	7 3/8	6	8	3/4	14	12 3/8	13 3/8	12
	1	9	7 3/8	8 3/8	7		1	16	14 3/8	15 3/8	14

Note: Diffuser ID lengths 3/16" undersized nominal. Metal plenum manufactured to nominal dimensions. If duct opening is 48", plenum will be 48" and diffuser will be 47-13/16".

# » METAL » PLENUM







Installation Note: Metal Plenum must be installed before the diffuser is installed.

#### **Additional Information:**

Submittal Notes

Project / Location:
ingineer:
vrchitect:
Contractor: