

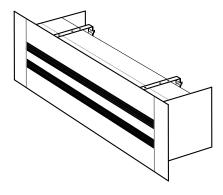


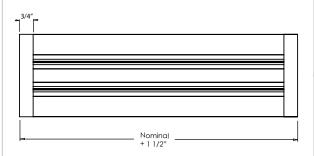
Linear Slot Diffuser Submittal

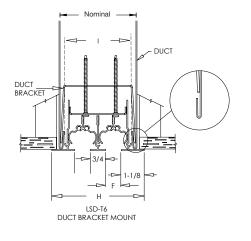
Duct Bracket Mount - Diffuser Only (Type 6)

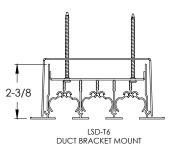
MODEL: LSD-T6-DO

CSW Industrials Companies —









Standard Features:

- Extruded aluminum slot diffuser
- Duct Bracket frame style with 1- 1/8" flange and flanged end caps.
- Multiple fastening locations for each diffuser
- Minimum length 6"
- · Unlimited continuous sections available with butt joints
- · Soft White

Manufacturing Requirements:

Length _____ feet inches

Supply – Black adjustable pattern controller allows full 180° adjustment and control of airflow (LSD-T6-S)

Return – less pattern controller (LSD-T6-R)

Number of slots: 1 2 3 4 5 6 7 8

Slot Width: 1/2" 3/4" 1"

Options:

Flat end caps

Finishes:

STANDARD COLORS

Soft White
Driftwood Tan

DESIGNER COLORS

■ Black ■ Bronze

Storm Gray
Cement Gray

Aluminum Paint
Coffee Tan

Warm White

Dimensions (in inches)										
# OF SLOTS	SLOT WIDTH (F)	OVERALL WIDTH (H)	WIDTH OF BACK (I)	# OF SLOTS	SLOT WIDTH (F)	OVERALL WIDTH (H)	WIDTH OF BACK (I)			
	1/2	2 3/4	1 1/2	5	1/2	7 3/4	6 1/2			
1	3/4	3	1 3/4		3/4	9	7 3/4			
	1	3 1/4	2		1	10 1/4	9			
	1/2	4	2 3/4	6	1/2	9	7 3/4			
2	3/4	4 1/2	3 1/4		3/4	10 1/2	9 1/4			
	1	5	3 3/4		1	12	10 3/4			
	1/2	5 1/4	4	7	1/2	10 1/4	9			
3	3/4	6	4 3/4		3/4	12	10 3/4			
	1	6 3/4	5 1/2		1	13 3/4	12 1/2			
	1/2	6 1/2	5 1/4	8	1/2	11 1/2	10 1/4			
4	3/4	7 1/2	6 1/4		3/4	13 1/2	12 1/4			
	1	8 1/2	7 1/4		1	15 1/2	14 1/4			

Note ID lengths 1/16" undersized nominal

Additional Information:

Submittal Notes

Project / Location:
Engineer:
Architect:
Contractor:





PLENUM

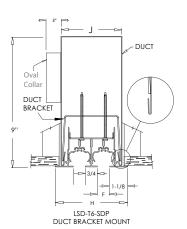
Linear Slot Diffuser Submittal

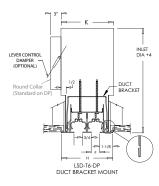
Duct Bracket Diffuser with Metal Plenum (Type 6)

MODEL: LSD-T6-SDP, LSD-T6-DP



CSW Industrials Companies





Install Notes

Metal Plenum must be installed before the diffuser is installed. The Type 6 Duct Mount is an effective and quick mounting mechanism. Attach the duct bracket to the LSD-T6 only tapping the fastening screws enough to hold the LSD-T6 and bracket together. Once the brackets have been attached to the LSD-T6 and the unit is set into place, the duct brackets will snap into position. The rolled edges of the duct support the duct bracket, holding it in place, while the fastening screws are threaded in the remainder of the way to pull the LSD-T6 tight to the finished surface. Duct brackets and mounting screws will ship with the LSD-T6.

Standard Features:

- Extruded aluminum slot diffuser
- Duct Bracket frame style with 1- 1/8" flange and flanged end caps.
- Multiple fastening locations for each diffuser
- Minimum length 12"
- Unlimited continuous sections available with butt joints
- Soft White

Manufacturing Requirements:

Length _____ feet inches

Supply – Black adjustable pattern controller allows full 180° adjustment and control of airflow (LSD-T6-S)

Return - less pattern controller (LSD-T6-R)

Number of slots: 1 2 3 4 5 6 7 8

Slot Width: 1/2" 3/4" 1

Options: Optional Finishes:

Flat end caps

Soft White Designer Color _____

METAL PLENUM Standard Features

- 24 gauge galvannealed steel plenum, with hemmed rails
- Minimum length 1' and maximum single piece length is 6'
- · Metal plenum requires field assembly to connect to the diffuser

Manufacturing Requirements:

Short Distribution Plenum - SDP (standard, height set at 9")

Distribution Plenum - DP (height = inlet diameter + 4")

1/2" fiberglass internal insulation

No insulation

Oval inlet sizes: 5" 6" 7" 8" 10" 12" 14" 16"

Round inlet sizes (SDP): 5" 6"

Round inlet sizes (DP): 5" 6" 7" 8" 10" 12" 14" 16"

No inlet (DP with no inlet will have a standard height of 14")

Options:

Twist controlled damper

Dimensions (in inches)									
# OF SLOTS	SLOT WIDTH (F)	OVERALL WIDTH (H)	SDP WIDTH (J)	DP WIDTH (K)	# OF SLOTS	SLOT WIDTH (F)	OVERALL WIDTH (H)	SDP WIDTH (J)	DP WIDTH (K)
1	1/2	2 3/4	1 5/8	2 5/8	5	1/2	7 3/4	6 5/8	7 5/8
	3/4	3	1 7/8	2 7/8		3/4	9	7 7/8	8 7/8
	1	3 1/4	2 1/8	3 1/8		1	10 1/4	9 1/8	10 1/8
2	1/2	4	2 7/8	3 7/8	6	1/2	9	7 7/8	8 7/8
	3/4	4 1/2	3 3/8	4 3/8		3/4	10 1/2	9 3/8	10 3/8
	1	5	3 7/8	4 7/8		1	12	10 7/8	11 7/8
3	1/2	5 1/4	4 1/8	5 1/8	7	1/2	10 1/4	9 1/8	10 1/8
	3/4	6	4 7/8	5 7/8		3/4	12	10 7/8	11 7/8
	1	6 3/4	5 5/8	6 5/8		1	13 3/4	12 5/8	13 5/8
4	1/2	6 1/2	5 3/8	6 3/8	8	1/2	11 1/2	10 3/8	11 3/8
	3/4	7 1/2	6 3/8	7 3/8		3/4	13 1/2	12 3/8	13 3/8
	1	8 1/2	7 3/8	8 3/8		1	15 1/2	14 3/8	15 3/8

Note: Diffuser ID lengths 1/16" undersized nominal. Metal plenum manufactured to nominal dimensions. If duct opening is 48", plenum will be 48" and diffuser will be 47-15/16".

Additional Information:

Project / Location:

Submittal Notes

Engineer:
Architect: